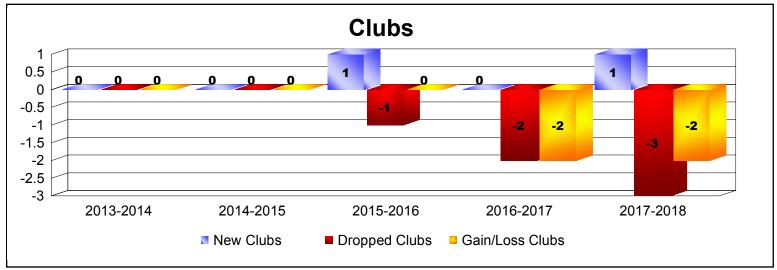
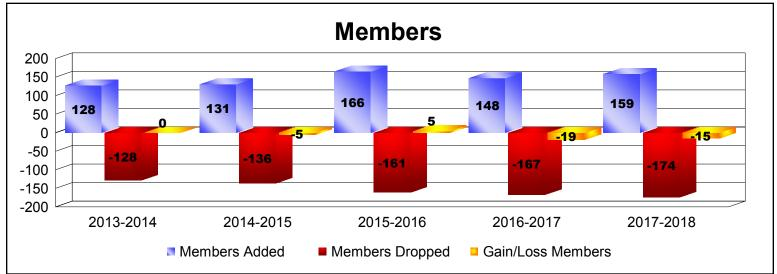
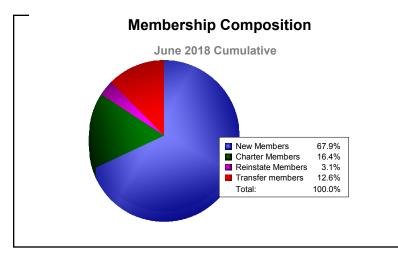
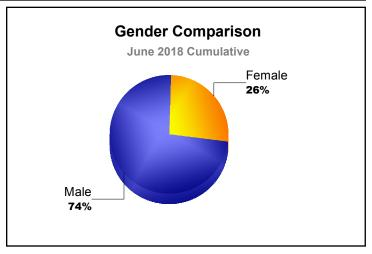
District 202 E As of June 2018 Cumulative

Year	New Clubs	Dropped Clubs	Gain/ Loss Clubs	New Members	Charter Members	Reinstate Members	Transfer Members	Total Member Added	Total Members Dropped	Gain/ Loss Members
2013-2014	0	0	0	108	1	4	15	128	-128	0
2014-2015	0	0	0	108	1	1	21	131	-136	-5
2015-2016	1	-1	0	118	22	4	22	166	-161	5
2016-2017	0	-2	-2	113	4	12	19	148	-167	-19
2017-2018	1	-3	-2	108	26	5	20	159	-174	-15
Average	0	-1	-1	111	11	5	19	146	-153	-7









MBR0065 Page 1 of 1 8/27/2018 9:23:00AM